

SWITCHES

STANDARD FAMILY CODE LTHS06501DAA0

Family Type	LTHS 650
Number / Type of Poles	1 / NO
Mounting Position	Horizontal - Vertical ¹
Control Voltage Rating Uc (DC) [V]	24 - 36 - 48 - 72 - 110 ¹
Auxiliary Contact Blocks	2 x (1 NO + 1 NC)
Block Type	PBX
Arc-chute Material	Ceramic
Main Contacts Tips Material	S6
Arcing Contacts Tips Material	-
Electric Diagram	-
Layout Drawing	D54583

¹ To be specified in order phase.



Description

Contactor with single interruption in air, electromagnetic control by full power coil. Single state functioning. Reference Standards IEC 60077, IEC 61992 and IEC 60947.

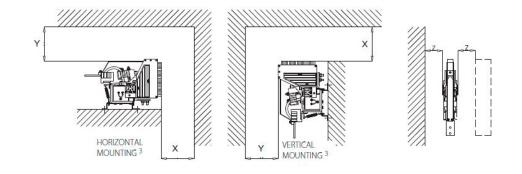
Rated Operational Voltage (AC / DC)	Rated Operational Voltage (AC / DC)			1800 / 900
Max Operational Voltage (AC / DC)				2000
Rated Insulation Voltage		[V]		2000
Rated Impulse Voltage		[kV]		12
Rated Power Frequency Withstand Voltage (50 Hz for	60 s)			
Between HV to LV Circuit + Earth		[V]		6000
Between Open Contacts	Between Open Contacts			4700
Between Each Pole (if more than 1)		[V]		-
Between LV Circuit and Earth		[V]		1500
Minimum Clearance Distance between Open Contact	s	[mm]		16
Minimum Clearance Distance between Power Circuit	to Earth	[mm]		14
Minimum Creepage Distance between Power Circuit t	cuit to Earth [mm			25
Comparative Tracking Index (CTI) (IEC 60112)		[V]		600
Electrical Characteristics				
Conventional Free Air Thermal Current at 40 °C ²	[A]		700	
Conventional Free Air Thermal Current at 75 °C ²	[A]		650	
DC - Rated Operational Current ($\tau = 15 \text{ ms}$)				
1800 V	[A]		600	
900 V	[A]		1200	
DC - Maximum Breaking Capacity ($\tau = 5 \text{ ms}$)				
1800 V	[A]		800	
900 V	[A]		2000	
AC - Maximum Breaking Capacity ($\cos \varphi = 0.8$; 50 Hz)				
1800 V	[A]		1600	
900 V	[A]		3200	
Component Category / Operational Frequency Class			A2 / C3	
Rated Short Time Withstand Current	[kA]		12 (for	5 ms)
Critical Current Range	[A]		< 50 (U	> 1500 VDC)
entreal current hunge				
Fault Making Capacity	[kA]		7.2	

² Device cabled according IEC 60947

³ Other mounting positions not allowed, reduced distances should be approved by Microelettrica

Minimum clearances [mm] from:				
Rated Op Voltage	perational	х	Y	z
1800 V	Metal Parts	120	50	50
	Plastic Parts	50	30	20

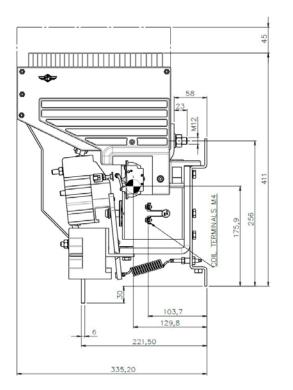
Minimum clearances [mm] from:				
Rated Op Voltage	perational	х	Y	Z
900 V	Metal Parts	100	50	30
	Plastic Parts	50	30	20

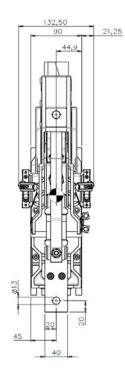


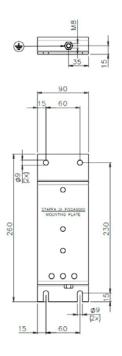
Mechanical Characteristics		
Mechanical Endurance	[cycles]	2 x 10 ⁶
Shock and Vibrations (IEC 61373)		Cat.1 - Class B
Weight	[kg]	15
Control Circuit		
Control Voltage Range	[V]	0.7Uc ÷ 1.25Uc
Power Consumption (Uc and T = 20 °C) at Pick Up - when Holding	[W]	50 - 50
Mechanical Operation Time (Uc and $T = 20 \degree C$) when Closing - Opening	[ms]	210 - 40
Time Constant (L/R) at Pick Up - when Holding	[ms]	170 - 190
Electrical Connections		Fast-on 6.35 x 0.8 mm
Auxiliary Contact		
Rated Operational Voltage (AC / DC)	[V]	250
Conventional Free Air Thermal Current at 40 °C	[A]	10
Tips Material		Silver Alloy (Optional: Golden Plated)
Minimum Let-through Current at 24 - 72 - 110 VDC ⁴	[mA]	20(10) - 15(7.5) - 10(5) ⁴
Electrical Connections		Fast-on 6.35 x 0.8 mm
Environmental Conditions		
Stock Temperature Range	[°C]	-50 ÷ +85
Operational Temperature Range	[°C]	Tx (-40 ÷ +75) ⁵
Pollution Degree - Overvoltage Category (EN 50124-1)		PD3 - OV3
Max Altitude without Performance Derating	[m]	2000

⁴ Reference Standard IEC 60947-5-4. Tested in a DRY and CLEAN condition with an LR load. The values with golden plated tips are indicated between brackets. For different working conditions, please contact Microelettrica

⁵ According to IEC 50125-1







The technical specifications reported are not binding and they should be agreed in the contract.

For further technical information on our **(KNORR-BREMSE (ID)** SELECTRON products visit www.microelettrica.com NEW YORK AIR BRAKE **KIEPE ELECTRIC** ((R)) Microelettrica Scientifica S.p.A. (IX) EV/AC 20090 Buccinasco (MI), Via Lucania 2, Italy Tel.: +39 02 575731 MERAK **(IIII) ZELISKO** (**(()**)) E-mail: info@microelettrica.com (I) RAILSERVICES **MICROELETTRICA** www.microelettrica.com

This publication may be subject to alteration without prior notice. Therefore, a printed copy of this document may not be the latest revision. Please contact your local representative for the latest update. The trademarks K Microelettrica, Knorr and Knorr-Bremse as well as the figurative mark "K" are registered. Copyright © Knorr-Bremse AG and Microelettrica Scientifica Scien